



DATE	TIME	EVENT	LOCATION	
Jan		Colorado Retiree Luncheon	CANCELLED	
Feb TBD		Colorado General Membership & Planning Meeting	Zoom Meeting	
Mar 23rd - 28th	NA	FCRV International Retiree Rally	Mineola Civic Center, Mineola, TX	
Apr TBD	NA	Colorado Field Staff Meeting Dependent on COVID 19	TBD	
May 13th - 16th	NA	Colorado Spring Fling Dependent on COVID 19	TBD	
Jun TBD	NA	Colorado Retiree Rally Dependent on COVID 19		
Jul 11th - 16th	NA	2021 International Campvention	Walworth County Fairgrounds, Elkhorn, WI	
Sep 20th—24th	NA	Southern Colorado Retiree Rally	Pueblo South KOA, Colorado City, CO	
Oct TBD	NA	Colorado Fall Campout	TBD	

Inside This Issue			
Article	Page		
Dates to Remember	2		
Embers Cut off Dates	3		
Recipes	11& 12		
Don't Forget to Stay Informed information	13		
National Dues information	13		
In remembrance	13		
International Retiree Rally Registration form	16		
International Campvention Registration form	17		
Kids Korner	18		
Winterizing your RV	19		
Chapter News	Throughout		



Article submission is for chapters, program chairmen and members who have news or interesting articles or classified ads that they would like to share with the membership.

ARTICLES MUST BE TYPED, PHOTOS MUST BE SCANNED INTO THE WORK DOCUMENT OR EMAIL IN-CLUDE YOUR CHAPTER NAME & YOUR NAME

Recipes are published when space is available. Recipes not published will be saved for future issues.

Editor: *Teresa Walorski*

Universal Fleet RV & Auto Collision Inc FULL SERVICE RV & COACH REPAIR CENTER



Fiberglass, Gelcoat, Custom Paint, Welding Interior Repair & Replacement Windshield & Glass Replacement

We work with all Insurance Companies

(888) 292-0996

(303) 292-0996

New Location Spring 2020 7521 Meadowlark Ln Frederick, CO 80504

www.universal-collision.com

4545 E 52nd Ave Unit A Commerce City, CO 80022

E-mail: service2@universal-collision.com E-mail: service@universal-collision.com

INQUIRE ABOUT DISCOUNTS FOR FAMILY CAMPER & RV MEMBERS



720.348.0404 - Main 877.348.8284 - Toll Free 720.348.0712 - Fax 5989 Main Street Louviers, Colorado 80131 Web - allstarsrv.com Winter Business Hours: Monday - Friday 8 am - 5 pm Saturday—Closed

Why All Stars RV?

All Stars RV understands your need to trust the people who maintain your motorhome, fifth-wheel, or camping trailer. Our commitment to providing owners with the best possible service, repair and body work is unparalleled.

The dedicated team at All Stars RV strives to treat each customer with courtesy and integrity from the initial point of contact until you drive away. Our trained technicians have years of experience serving your RV needs. All our work is performed in a prompt, professional manner and is guaranteed.

We Offer:

- Service that is guaranteed
- Paint and body work
- Most extended warranties honored
- Insurance claim estimates & repair
- Lube, oil and filter services
- Interior/exterior repairs
- Winterization
- Storage



We Install:

- GeneratorsSatellites
 - Solar panels

Silver

Sponsor

Colorado

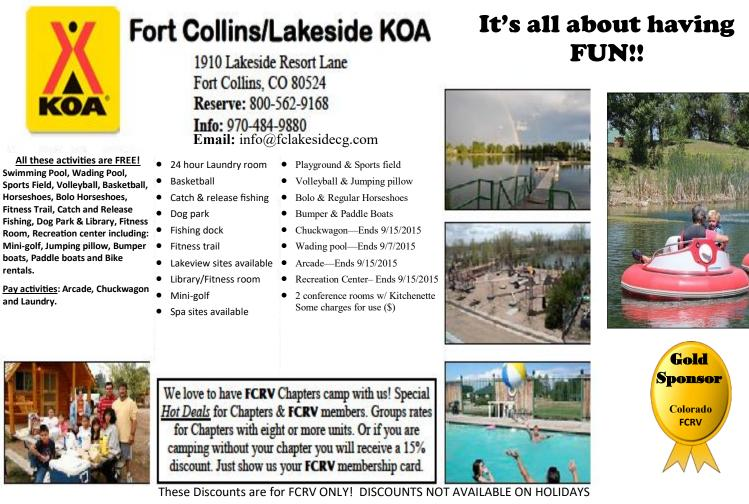
FCRV

- Hitches
- Tow bars
- Brake controllers
- Appliances
- Awnings
 - Air conditioners

Where should you go for the best Denver area motorhome rentals? El Monte RV Rentals Call: (303) 426-7998 <u>Toll Free</u>: (888) 337-2214

Service

If you are the owner of a motor home or other recreational vehicle, you know that upkeep is as regular as it is with your family automobile. It can be an agonizing task to find a good repair shop for your car, and finding someone dependable to work on your RV can be just as frustrating. At All Stars RV, our aim is to be the shop you can rely on, will continue to return to and will recommend to your family and friends. We strive to provide dependable, honest service from the initial point of analyzing problems and providing estimates to performing your service and repairs at reasonable rates.



From Interstate 25

Take exit 269 B and head west on Colorado Highway 14 into Fort Collins. Follow the signs to U.S. Highway 287 north (about ten minutes). Take 287 north until you get to the northern edge of Fort Collins (about ten more minutes). Shortly thereafter, 287 will split off to the right to go to Laramie. Do not follow 287 at this point. Rather, continue straight into the town of Laporte. The second stoplight after this split will be Taft Hill Road (CR 19). Turn left onto Taft Hill Road (CR 19). Now get into the very first left-hand turning lane that you come to, which is about 1/2 mile down Taft Hill Road (CR 19). Turn left onto Lakeside Resort Lane and follow the concrete driveway straight through the gate.



CHAPTER NEWS

Adventures with the Camp Stars

Well, COVID has drastically curtailed the activities of the Camp Stars, just like everyone else. We did manage to get in a campout at Golden Gate Canyon State Park in September. We had an excellent turnout, and everyone did a pretty nice job of social distancing, while still enjoying the social part of the equation. There was a beautiful hike near the campground, and most of the members were able to handle that. We were blessed with fantastic weather for the weekend. I had forgotten what a beautiful place that is.



For our November meeting and our December Christmas Party we met via Zoom. It was nice to see everybody and catch up on what's happening, but I hope this doesn't become a common practice in the future. Anyway, we all exchanged greetings and well wishes and then conducted our meeting which was mostly the planning session for our 2021 camping schedule.



November

Christmas Party

CHAPTER NEWS

Trailblazers

Our September campout didn't quite go as planned. Our group had originally planned a "Mystery" Campout for September. No one but the hosts would know where we were going. We would have found out the night before. Everyone thought this would be so much fun! Unfortunately, the pandemic changed our plans. In 2021 we'll try again! Luckily, we were able to go to Pueblo South KOA for our campout. Thank you to Mary Bernard for hosting the September campout!

Our first night, due to state wide fire restrictions, we had a glow stick fire! It worked! While sitting around the "campfire" we went around the circle and shared a memory in our life. It was really interesting and entertaining to hear the stories!

With Halloween drawing near, Mary planned an evening of trick-or-treating for our group. Members put two bowls outside their rig. One bowl was filled with treats for the trick-ortreaters. The second bowl was for positive notes that we wrote to one another. We all had a wonderful time laughing and visiting-all while social distancing!

We had a good time playing miniature golf and bocce ball. The weather was beautiful so that we could all be outside.

The highlight of the campout was the game "To Tell the Truth"! Before the campout, Mary asked everyone to send her something that no one in the group knew about you. It was a great evening! Russ Skillman did a fantastic job as MC. He was witty , funny, and quick with the jokes! We have never laughed so hard! And the things we found out about our members! One of our members was on the Price is Right when it came to Colorado Springs about five years ago-she won a washer and dryer. Another member, he was a...can't tell you! We still can't believe it!

We had so much fun!

Another great campout! We are just happy that we can camp and be together-even with the restrictions. Take care and be safe!

Submitted by Cathy Vegvary



CHAPTER NEWS

Roadrunners

2020 ended with us staying within our bubbles, keeping safe and healthy and not hosting any group activities, our Thanksgiving and Holiday events were cancelled, of course. Our outdoor camping activities for the year seem like distant memories.

In October, the Roadrunners enjoyed their last event of 2020, which was our annual Fall camp out at Riverview. We enjoyed a sunny and warm Fall weekend, with only one smoke-filled day from the nearby wildland fires. Most of the gang was present for this event and feasted on Nesvold's "brat pot" and participated in Judy Nesvold's craft project--

pumpkins made from wine corks.





With a campfire ban in effect, we still enjoyed the warmth and glow of two propane gas fire pits and told our famous stories and shared our laughter in spite of 2020!

Durango was the destination in August for a few people in the chapter. They were spaced out in their private coach on the Durango/Silverton train (which was unable to travel all the way to Silverton due to previous fire damage) and enjoyed a delicious cowboy BBQ dinner in Durango.



For 2021, most outdoor camping events are scheduled and we'll have to see what the other seasons bring for indoor activities. 2021 camping season can't come soon enough!!

Submitted by--Connie Davidson, Secretary

CHAPTER NEWS

Silver Foxes

After several meeting cancellations, our chapter took the plunge and met in LaVeta, Colorado. We collected 17 members and a few former members as guests at a KOA named Circle the Wagons. This pleasant campground is located conveniently to downtown -- we could walk to the main area -- and not far from Walsenburg. With many of our members struggling with health issues, we did not plan any strenuous activities, but met for chatting each day. We caught up on each other's news, and the board held a meeting. We were glad just to see our family.

Submitted by: Helen Stanko









CHAPTER NEWS

Mile High Gypsies

Hello to all of our fellow campers. We hope you were able to get a few more campouts in before having to store your units for the winter. We are disappointed that we couldn't get more outings in during the year of 2020. But we know we weren't alone.

We have postponed our winter meetings until we get the go-ahead for them from the governor.

Meanwhile, we have been in contact by e-mail in planning our hoped-for campouts for 2021. Each member family and our prospective member families will submit their top 2 or 3 favorite camping places to our Secretary. Carol will then put together a schedule for us. Thank you, Carol.

We are happy to have Terry and Kelley back from Texas. Terry fulfilled a long-time dream of working for our Lord by working a year, helping to re-hab houses. It was a wonderful experience for them. Now, we know they are as anxious to get out on the campground as we all are. Welcome back, camping friends.

We wish everyone a Happy New Year and hope your Christmas was great.

Submitted by Jan Johnston

Woodland Wookies

A New Year A New Beginning...Our 2020 Year was certainly a interesting one.. The Wookies did do a few Campouts and felt so happy and thrilled about it that is for sure..

Last February the Wookie Attended The Ice Festival in Cripple Creek was Grreat! This 2021 Season Cripple Creek Cancelled all together.



With a heavy heart The Glovers had to say farewell to their black Lab IzzyHence the photo of their 12 year old sweetheart.. It is very hard to let go of one's faithful, camping companion, as everyone knows pets are fami-

ly. Friendships are formed in FCRV to say the least. Camping time is so much better with fellowship along with enjoyment, sharing all of our passions for the great outdoors and everything that it involves!!

With This, The Woodland Wookies Say "Happy New Year All!"











Submitted by: MaryAnn Glover, Field Director

Slow—Cooker Chicken Pozole

https://www.delish.com/cooking/recipe-ideas/recipes/a55758/crock-pot-mexican-posole-recipe/

YIELDS: 4 - 6	PREP TIME: O HOURS 10 MINS	TOTAL TIME: 6 HOURS 40 MINS		
INGREDIENTS	DIRECTION	15		
4 c. low-sodium chicken broth3 boneless skinless chicken brea2 poblano peppers, chopped1 white onion, chopped	asts and garn Cook on the chick	Place all ingredients except hominy and garnishes into the slow cooker. Cook on low for 6 to 8 hours, until the chicken is tender and cooked through.		
2 cloves garlic, minced 1 tbsp. cumin 1 tbsp. oregano 2 tsp. chili powder	shred wi slow coo	2 Take chicken out of slow cooker and shred with two forks. Return to the slow cooker along with the hominy and cook for another 30 minutes.		
2 tsp. kosher salt Freshly ground black pepper 2 (15-oz) cans hominy, drained	with rad	up into bowls and garnish ish, cabbage and cilantro.		
rinsed Thinly sliced radishes, for garni Sliced green cabbage, for garnis Fresh cilantro, for garnish	sh I evidence soup date was I	Did you know arliest archaeological e for the consumption of s back to 6000 BC, and it Hippopotamus Soup. DW YOU KNOW		

Bacon Wrapped Pretzels:

https://www.delish.com/cooking/recipe-ideas/a34604948/bacon-wrapped-pretzels-recipe/

3 DOZEN		10 _{MINS}	1 HOUR 15 MINS	
INGREDIENTS	I	DIRECTION	15	
1/4 c. freshly grated Parmesan 1 1/2 tsp. packed light brown			oven to 350° and line a large heet with parchment paper.	
1 tsp. sweet paprika 1/2 tsp. ground cumin 1/2 tsp. ground coriander		 2 In a small bowl, combine the parmesan, brown sugar, paprika, cumin, coriander, garlic, and black pepper. 3 Tightly wrap each pretzel with a piece of the bacon arrange evenly spaced, seam-side down on prepared baking sheet. Sprinkle tops generously with Parmesan mixture. 4 Bake until bacon is cooked through and bites are crispy, 25 to 30 minutes. Let cool. 		
1/4 tsp. granulated garlic 1/4 tsp. freshly ground black p Granulated garlic 9 thinly sliced pieces of bacon, crosswise				
36 ROLD GOLD® Recipe No." Butter Artificially Flavored Pre Ranch dressing and fresh dill s	tzel Twists			
serving		5 Serve with ranch for dipping and sprinkle with dill.		
	More than \$5. Id in the Unite NOW YO	ed States Ann	vorth of pretzels mually?	

DON'T FORGET To Stay Informed

Update your home address and email address with Colorado FCRV and National FCRV

Let us know at cofcrvrc@gmail.com

and

National FCRV at fcrvnat@verizon.net

NATIONAL DUES

\$35.00 - 1 year \$68.00 - 2 years \$98.00 - 3 years

Send a check to include your member

number to

4804 Transit Road, Bldg 2,

Depew, NY 14043

Or

Renew on-line


https://fcrv.org/membership2/ membership-online-payment/

In Remembrance

Len Durbin - 1933 - Oct 28, 2020 Longtime member of the Gray Wolves We extend our sympathy to Wanda and their family

Rick Dunning - Dec 26, 2020 Active members of the Colorado Cruisers We extend our sympathy to Pat and their family

Please keep all those involved in delivering and distributing the COVID vaccine in your thoughts. They all have a huge job ahead of them.



Colorado's Premier RV Body and Paint Shop for over 25 Years

The Diversified Difference:

- Open 7 days a week
- Work with all insurance companies
- Free on-site estimates
- Hail and water damage repair
- Roof replacement and repair
- Frame, alignment, and suspension repairs
- Certified Airstream repair

main office - 303.289.4797

email - allen@diversifiedbodyandpaint.com

web - diversifiedbodyandpaint.com

4909 Fox Street Denver, CO 80216

Body & Paint Shop



Competition RV offers a wide range of repairs, and services. Our techs have a combined 30 years of experience in recreation vehicle repairs.

HOME OF THE **RV FITNESS TESTING,** DON'T LET A PREVENTABLE PROBLEM RUIN YOUR FUN!







Your One-Stop Shop For Vehicle & RV Add-Ons

Your Purchase With Mention of This Ad

Visit our website to see complete list of products www.hitchcorner.com

Hitch Corner Littleton 10677 W. Centennial Rd. #103 Littleton, CO 80127 Metro Denver Area - 303-904-1558 Toll Free - 1-877-66HITCH (664-4824) Hours: M-F 8:00 - 5:00 (MST)

Saturday - 8:00 - 12:00 (Noon) (MST)

Sponsor



Brake Controls - Bike & Ski Racks - Wiring Tow Bars - 5th Wheel and Trailer Hitches Goosenecks and Gooseneck Adaptors

Curt - Draw Tite - B&W - Demco - Hijacker Blue Ox - Roadmaster - Thule - PullRite WeatherTech -Tow Ready - ROLA - Retrax DeeZee - Equal-I-zer - Fastway - Winegard

50 Years Continued Experience-Huge Inventory-Low City Sales Tax-Installations by Appointment, most under 1 Hour



S

0

С

I

A

Μ

E

D

I

Å

How to contact us via SOCIAL MEDIA! colorado Family Campers & RVers @Colorado_fcrv Colorado_fcrv www.Coloradofcrv.org cofcrvsocialmedia@gmail.com Group https://www.facebook.com/groups/1680243058923788/ Page - https://www.facebook.com/ColoradoFcrv/

2021	50 TH ANNIVERSARY	7	FOR REGISTAR ONLY:
50 th ANNUAL INTERNATIONAL RETIRIE RAILY	FCRV INTERNATIONAL RETIREE	-	REG #:
AFCRN.	MINEOLA CIVIC CENTER		CK#
All second	1150 NORTH NEWSOM STREET MINEOLA	-	CASH:
MINEDIA, TEXAS Franking For 50		·	A 3. (TT)
Funday For SU	RALLY STARTS:MARCH 23 THRU MAI		SEND CON:
	EARLY DAYS: MARCH 19 TO MA	ARCH 22	
- FR			
PLEASE FILL IN ALL OF	THE FOLLOWING:		
NAME:	FIRST:	SPOUSE/OTH	ER:
ADRESS:	CITY:	ST:	ZIP:
MAILING ADDRESS OF	OTHER:		
HOME PHONE #:	CELL #:		_
EMAIL ADDRESS:	CONIFRMA	ATION SENT: PDF:	
			(MINIMUM OF 2)
MAILING ADDRESS IF DIF	FERENT FROM ABOVE :		
REGISTERING FOR:			
CAMPING: CA	MP PASS: MOTEL STAV: ON GROU		RER OF PEOPLE
IS THIS YOUR FIRST R	MP PASS: MOTEL STAY: ON GROU ETIREE RALLY: YES: NO:	Item	
	(MUST HAVE ON FILE ONE OF THE FOLLOWI		
TOR'S CERTIFCATE, STA	TE LICENSE REGISTRATION INCLUDING HAND FOR WHEELCHAIRS, WALKERS, OR THOSE WI	ICAPPED PLATE, OR	HANDICAPPED PLACARD.
THIS AREA IS RESERVED	FOR WHEELCHAIRS, WALKERS, OR THOSE WI	TH LIMITED MOBIL	TY PROBLEMS.
D / T D / D			
	ON FORM MUST BE RECEIVED BEFORE MA	ARCH 9, 2021. ALL A	TTENDING MUST BE
REGISTERED.			
EARLY DAYS: \$35 PER	DAY WILL BE COLLECTED AT MINEOLA ULL HOOK-UP (30 /50amp), PAVED ROADS, V	WI EI ICE CREAM	SOCIAL 2 DINNERS
ENTERTAINMENT, AN	D LOT OF FUN.	WI-FL ICE CREAM	SUCIAL, 2 DIMMERS,
	BEFORE DEADLI	NE: Al	FTER DEADLINE:
MARCH 9, 2021	A3 00		200
2 PEOPLE IN UNIT:	\$290		300
1 PERSON IN UNIT: CAMP PASS: (MOTEL S	\$260	3	270
1 PERSON	\$100		
2 PEOPLE	\$200		
****CAMP PASS ON G			
1 PERSON:	\$100		
2 PEOPLE	\$200		
***** MUST PAY \$5	5 PER DAY, PER PERSON FOR EARLY	Y DAYS ****	
	BUT \$25 WILL BE REFUNDED IF RECEIVED		
A	FTER THE DEADLINE ONLY THE CAMPING	FEE WILL BE REF	UNDED.
MAKE CHECKS OF MO	NEY ORDER PAYABLE TO: 2021 FCRV RET	IDEE DALLY NO C	DEDITS ACCEPTED
MARE CHECKS OR MO MAIL TO:	THE I OKDER FAIABLE IU; 2021 FORV REII	INTE NALLI, NO C	REDITS ACCEPTED.
BILL AND PENNY RAM	LOW, 8371 NIGHT OWL DR, RIVERVIEW, FL	L. 33569 OR CONTA	CT THEM AT:

305-822-6589 OR 813-545-6083, OR EMAIL THEM AT pramlow@aol.com


I WOULD LIKE TO VOLUNTEER FOR:

A			MPVENTION	A CONTRACT OF	
Whindler Wisconian		CAMPERS			
Elbert Mg	a second s	NDER WISC	A DOT A DOT A DOT A DOT A DOT A DOT A		
Man S	Walworth County			AFCRV	
(III 34) Car		Ikhorn, WI 531	21 21 fees cover (6 night		
			ay@ registration — (
		~ ~ ~ ~	y: June I, 2021		
			to come at the last 1		
Just bring	this registration v	with you. We wa	ant everyone to come	see us!!!	
Last Name:	First Name:		Spouse/Guest:		
Address:	City:		ST/PRV:	Zip Code:	
Phone #:	e-mail:			<u></u>	
Is this your first Compution? Ve	No	Sand my confi	mation letter in PDF: Ve	e No	
Is this your first Campvention? Ye	Num	per of people in yo	ur unit:	3110	
# Of Adults: Teens: You	$12 _{Y}$	outh 5 — 8	_Young AdultsTota	al number of people in Unit:	
	Please list the na	mes and a es of al	Teens and Youth:	141 (A1)	
Name	A	lge	Name	Age	
		955 S	P-315V0040		
		5			
		3 1 1			
	and the second se	VENTION PA	the second se		
The gates wi	ll be open Friday, Sat	urday, and Sunda	y from 8 a.m. to 8 p.m. 1	Parking Hobo	
0	y State if registered b Spe	cial Needs Inform	nation:		
Check if you are requesting a speci	ial needs site:	There will be no	special needs sites avail	able at the gate.	
Everyone must complete a registra All fi	inds should be US cu	econd families and rrency and in the f	orm of check or money of	yment with the registration form rder.	
		Registration	At Gate		
One Family in the Unit		335.00 150.00	\$365.00 \$165.00		
		175.00	\$190.00		
Walk-in Camp Pass (per day)		\$ 30.00	\$ 35.00		
	WIFI is	included in vo	ur registration fee		
PAY BEFORE DEC	EMBER 31 ST, 2	020 TO RECH	CIVE A \$30.00 DISC	COUNT (\$305.00)	
Motor Home	5 th Wheel Tra	vel Trailer	Pop-Up Want	in shade trees	
Make checks payable to: N	CHA Reft	ind policy: If y	ou are unable to		
Mail to: Sue & Carl Fromh			end, all except S 25	will be refunded	
137 Crandon Blvd	1222				
Cheektowaga NY 1	4225 Contact	them at: 716-	683-5723 email: <u>F</u>	CRV.VP.OPS@gmail.com	
We would like to voluntee	r for:				

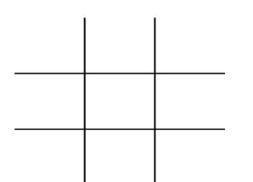
All attendees agree to comply with Campvention guidelines, including the golf cart guidelines, which applies to all golf carts on the premises.


KIDS KORNER





TIC TAC TOE





RV Winterizing Tips

Some of you may have already winterized and put her away, but we hope the below are helpful reminders...

Now we can winterize the RV water system to protect it from freezing. Be sure to read your owners manuals for unit specific winterizing guidelines. Follow the steps below that apply to your RV.

- If you have any inline water filters remove and bypass before starting.
- Drain the fresh water holding tank.
- Drain and flush the gray and black holding tanks. If your RV doesn't have a built in tank flushing system clean the black tank out with a wand, or use a product like Flush King that allows you to clean both the black and gray tanks. Lubricate the termination valves with WD 40.
- Drain the water heater. Remove the drain plug and open the pressure relief valve. CAUTION (never drain the water heater when it is hot or under pressure)
- Open all hot and cold faucets; don't forget the toilet valve and outside shower.
- Locate and open the low point drain lines. There will be one for the hot and cold water lines. Using the water pump will help force water out, but turn it off as soon as the system is drained.
- Recap all drains and close all faucets.
- By-pass the water heater. If you do not have a by-pass kit installed the water heater will fill up with antifreeze before it goes through the water lines, wasting six gallons of antifreeze.
- Install a water pump converter kit, or disconnect the inlet side of the water pump (the line coming from the fresh water holding tank). Connect a piece of clear tubing to the inlet side of the pump and put the other end into a one gallon container of non-toxic RV antifreeze.
- Turn the water pump on and pressurize the system. Starting with the closest faucet, slowly open the hot and then cold valves until antifreeze appears. Replace the antifreeze container as required.
- Repeat this process on all faucets from the closest to the farthest away. Don't forget the outside shower, if equipped.
- Flush the toilet until antifreeze appears.
- Turn the water pump off and open a faucet to release the pressure. Go outside to the city water inlet. Remove the small screen over the inlet and push in on the valve with a small screwdriver until you see antifreeze. Replace the screen.
- Pour a cupful of antifreeze down each drain. Pour a couple of cups in the toilet and flush into the holding tank.
- If your water heater has an electric heating element make sure it is turned off. This will protect the element if the unit is plugged in while being stored.
- Make sure all the faucets are closed.
- Consult your owner manuals for winterizing icemakers and washing machines.

The unit is winterized.



COLORADO CHAPTERS OF FCRV A NONPROFIT ORGANIZATION 1424 James Way Erie, CO 80516

